# BONANZA WEALTH MANAGEMENT RESEARCH



## 12 December 2024 Sai Life Sciences – SUBSCRIBE

### **Investment Thesis**

Sai Life Sciences Ltd. (Sai Life Sciences) is coming out with an initial public offering (IPO) on December 11, 2024. The issue comprises of fresh issue of 17,304,189 equity shares worth Rs.9,500.00mn at highest price band and offer for sale of 38,116,934 equity share worth Rs.20,926.20mn. Objective of the issue is to repayment/prepayment in full or part, of all or certain outstanding borrowings availed by the Company and general corporate purposes.

Sai Life Sciences offers end-to-end services across the drug discovery, development and manufacturing value chain, positioning it as a one-stop solution for global pharmaceutical and biotech firms. Its unique integrated CRDMO platform allows seamless transitions between development stages, providing customers flexibility and efficiency. With specialized facilities near global innovation hubs and cost-efficient manufacturing bases in India, Sai Life Sciences ensures scalable, high-quality outputs. This combination of strategic global positioning, integrated services, and advanced infrastructure enables the company to cater to complex projects and foster long-term client relationships, making it a preferred partner for top-tier global pharmaceutical companies.

Sai Life Sciences has demonstrated its capability to secure and sustain relationships with global pharmaceutical giants. Serving 18 of the top 25 global pharmaceutical companies, the firm's reputation for delivering high-quality, reliable services is evident. Its ability to onboard mid-lifecycle products and transfer technology seamlessly underpins client trust. With 40 programs culminating in IND filings and 5 commercially approved drugs, Sai Life Sciences showcases a proven track record of success in delivering value across the drug development lifecycle, highlighting its reliability as a long-term partner.

Sai Life Sciences' product portfolio spans 38 products supporting 28 commercial drugs, including seven blockbuster drugs. It manages over 100 products in early development stages, demonstrating its strong pipeline and sustained innovation. This breadth ensures consistent revenue opportunities from multiple therapeutic areas, including oncology and rare diseases. The company's capabilities in APIs, highly potent active pharmaceutical ingredients (HPAPIs), and other complex chemistries enable it to stay competitive in a rapidly evolving market, bolstered by its ability to cater to both clinical and commercial needs.

### **Revenue from business Verticals**

• Sai Life Sciences' revenue grew at a CAGR of 24.5% during FY21-24 while PAT grew by a CAGR of 10.7% during the same period.

Consol. (Rs.Mn.)	FY22	FY23	FY24	H1FY25
Revenue	8,696	12,171	14,652	6,753
EBITDA	1,249	1,689	2,871	1,283
EBITDA Margin (%)	14.4%	13.9%	19.6%	19.0%
PAT	62	100	828	280
EPS (Rs.) #	0.3	0.5	4.1	1.4
P/E (x) *#	1773.2	1105.8	133.4	
RoE (%) #	0.7%	1.1%	8.6%	

* At highest price band	# Post listing

IPO Details		
Issue Open Date	11 December 2024	
Issue Close Date	13 December 2024	
Price Band (Rs.)	Rs.522 – Rs.549	
Issue Size*	Rs. 30,426.20Mn	
Issue Size (Shares)	55,421,123	
Market Lot	27 Shares	
Listing Exchanges	BSE and NSE	
Face Value (Rs.)	Rs. 1/-	

\* At highest price band

Key Details		
Fresh Issue*	Rs.9,500.00Mn	
Issue Type	Book Building	
Book Running Lead Manager	Kotak Mahindra Capital, Jefferies India, Morgan Stanley India and IIFL Securities	
Issue structure	QIB: 20.0% Non Institutional: 15.0% Retail: 35.0% Anchor Investors: 30.0%	
Credit of Shares to Demat Account	17 December 2024	
Issue Listing Date	18 December 2024	

\* At highest price band

## **Key Business Highlights**

- Sai Life Sciences is a leading innovator-focused Contract Research, Development, and Manufacturing Organization (CRDMO) offering end-to-end solutions across the drug discovery, development, and manufacturing value chain. It specializes in small molecule New Chemical Entities (NCE), serving global pharmaceutical innovators and biotechnology firms with integrated services, including discovery, contract research, chemistry, manufacturing, and control (CMC) and contract development and manufacturing (CDMO).
- Sai Life Sciences supports more than 60 clients in its CRO business and over 200 small molecule discovery programs. Its CDMO division manages a portfolio of over 170 innovator pharmaceutical products, offering comprehensive development and production of APIs and intermediates for clinical and commercial phases.
- With over 2,350 scientific staff, including 302 PhDs and 1,475 master's degree holders, Sai Life Sciences delivers excellence through globally accredited R&D and manufacturing facilities. Its facilities are recognized by regulatory bodies like the USFDA, PMDA, and CDSCO, ensuring quality and compliance.

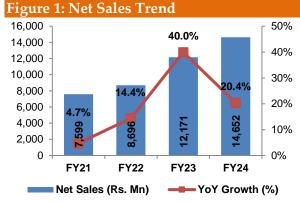
### Valuation

- Global CRDMO market is expected to grow at a 13% CAGR through FY27, driven by increasing demand for outsourcing and a focus on small molecule development. Sai Life Sciences leverages India's cost advantages and government initiatives like the PLI scheme to capitalize on this growth. Its strategic locations near Boston and Manchester enhance collaboration opportunities and access to cutting-edge R&D, reinforcing its competitive edge. Additionally, the shift in global supply chains away from China presents Sai Life Sciences with a significant opportunity to expand its footprint in regulated markets.
- Sai Life Sciences prioritizes excellence in regulatory compliance and sustainability. Its facilities, approved by regulatory agencies such as the USFDA and Japan's PMDA, ensure adherence to stringent quality standards. The company's investments in safety, waste management, and environmental practices enhance operational sustainability while minimizing risks. This commitment to quality and responsible operations not only ensures product reliability but also strengthens its reputation, positioning Sai Life Sciences as a trusted and ethical partner in the global pharmaceutical supply chain.
- With end-to-end services across the drug discovery, development and manufacturing value chain, capability to secure and sustain relationships with global pharmaceutical giants, product portfolio spans 38 products supporting 28 commercial drugs and prioritizes excellence in regulatory compliance and sustainability, we are recommending SUBSCRIBE rating to the IPO of Sai Life Sciences Ltd. (Sai Life Sciences) for medium to long term perspective.

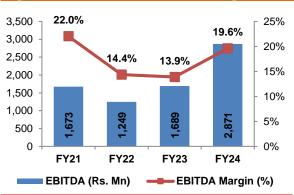
### **Risk & Concern**

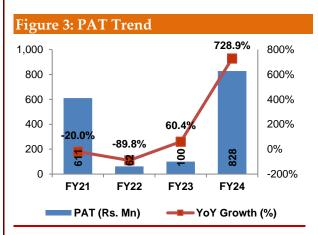
- Uncertainty over US Biosecure Act may impact the pace of supply chain diversification of Sai Life Sciences.
- Any regulatory action or failure to meet the certification standards may impact the revenues and customer relations of Sai Life Sciences.
- Any negative fluctuations in foreign exchange rates or pricing pressure from customers may impact gross margin of Sai Life Sciences.

## Graphs & Charts

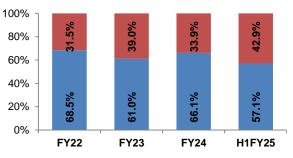


#### Figure 2: EBITDA & EBITDA Margin Trend





#### Figure 4: Segment-wise Revenue Mix Trend



Contract Research Contract Development & Manufacturing

#### Designation Research Analyst

**Disclosure:** M/s. Bonanza Portfolio Ltd here by declares that views expressed in this report accurately reflect view point with subject to companies/securities. M/s. Bonanza Portfolio Ltd has taken reasonable care to achieve and maintain independence and objectivity in making any recommendations. The Analysts engaged in preparation of this Report or his/her relative: - (a) do not have any financial interests in the subject company mentioned in this Report; (b) do not own 1% or more of the equity securities of the subject company mentioned in the report as of the last day of the month preceding the publication of the research report; (c) do not have any material conflict of interest at the time of publication of the Report. The Analysts engaged in preparation of this Report:- (a) have not received any compensation from the subject company in the past twelve months; (b) have not managed or co-managed public offering of securities for the subject company in the past twelve months; (c) have not received any compensation for investment banking or merchant banking or brokerage services from the subject company in the past twelve months; (d) have not received any compensation for products or services other than investment banking or merchant banking or brokerage services from the subject company in the past twelve months; (d) have not received any compensation for products or services other than investment banking or merchant banking or brokerage services from the subject company or third party in connection with the Report; (f) has not served as an officer, director or employee of the subject company; (g) is not engaged in market making activity for the subject company.

M/s. Bonanza Portfolio Ltd is a registered Research Analyst under the regulation of SEBI, the year 2014. The Regn No. INH100001666 and research analyst engaged in preparing reports is qualified as per the regulation's provision.

Disclaimer: This research report has been published by M/s. Bonanza portfolio Ltd and is meant solely for use by the recipient and is not for circulation. This document is for information purposes only and information / opinions / views are not meant to serve as a professional investment guide for the readers. Reasonable care has been taken to ensure that information given at the time believed to be fair and correct and opinions based thereupon are reasonable, due to the nature of research it cannot be warranted or represented that it is accurate or complete and it should not be relied upon as such. If this report is inadvertently send or has reached to any individual, same may be ignored and brought to the attention of the sender. Preparation of this research report does not constitute a personal recommendation or take into account the particular investment objectives, financial situations, or needs of individual clients. Past performance is not a guide for future performance. This Report has been prepared on the basis of publicly available information, internally developed data and other sources believed by Bonanza portfolio Ltd to be reliable. This report should not be taken as the only base for any market transaction; however this data is representation of one of the support document among other market risk criterion. The market participant can have an idea of risk involved to use this information as the only source for any market related activity. The distribution of this report in definite jurisdictions may be restricted by law, and persons in whose custody this report comes, should observe, any such restrictions. The revelation of interest statements integrated in this analysis are provided exclusively to improve & enhance the transparency and should not be treated as endorsement of the views expressed in the analysis. The price and value of the investments referred to in this report and the income from them may go down as well as up. Bonanza portfolio Ltd or its directors, employees, affiliates or representatives do not assume any responsibility for, or warrant the accuracy, completeness, adequacy and reliability of such information / opinions / views. While due care has been taken to ensure that the disclosures and opinions given are fair and reasonable, none of the directors, employees, affiliates or representatives of M/s. Bonanza portfolio Ltd shall be liable. Research report may differ between M/s. Bonanza portfolio Ltd RAs and other companies on account of differences in, personal judgment and difference in time horizons for which recommendations are made. Research entity has not been engaged in market making activity for the subject company. Research analyst has not served as an officer, director or employee of the subject company. Research analyst have not received any compensation/benefits from the Subject Company or third party in connection with the research report.

M/s. Bonanza Portfolio Ltd at Bonanza House, Plot No. M-2, Cama Industrial Estate. Walbhat Road, Goregaon (E), Mumbai – 400063 Web site: <u>https://www.bonanzaonline.com</u>

Research Analyst Regn No. INH100001666

SEBI Regn. No.: INZ000212137

BSE /NSE/MCX : | CASH | DERIVATIVE | CURRENCY DERIVATIVE | COMMODITY SEGMENT |

| CDSL: | 120 33500 | NSDL: | IN 301477 | | PMS: INP 000000985 | AMFI: ARN -0186